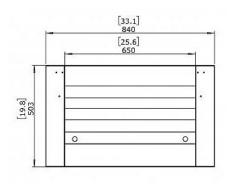
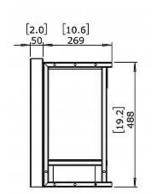
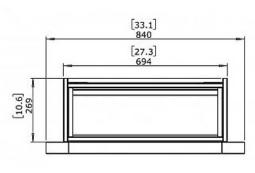


Curved series firebox 650CV Technical details









Weight:

Model dimensions (mm): Viewing area (mm):

Application:

Materials:

Colour:

27.70 kg

W 840, D 319, H 503

W 840, D 269, H 503

Indoor / outdoor

Mild steel, toughened glass

Black

Firebox comes with a stainless steel burner

Read the manual carefully before operating the burner. Physical model dimensions should be verified against cut out dimensions BEFORE installation begins to confirm tolerances align.

The Firebox 650CV is a manufacturer approved surround for the BS EN16647 Compliant XS340 burner. Glass Charcoal included. This model is manufacturer approved for use with the UL Listed XS340 Burner.

VOLUME	HEATS ON	MINIMUM	THERMAL OUTPUT	FUEL
CAPACITY	AVERAGE	ROOM	8530 BUT/hr	EFFICIENCY
2.5 L	20 m^2	45 m^3	2.5 kW/h	5 h
				2.5 Litres

^{*}These values are indicative only and may vary depending on the model purchased, installation environment, and the composition of the e-NRG bioethanol sourced in each country.