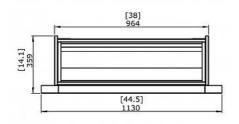
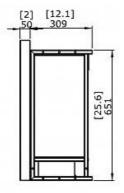
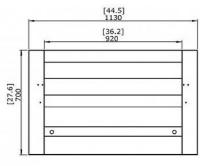


Curved series firebox 920CV Technical details









Weight: 40.70 kg

W 1130, D 359, H 700 Model dimensions (mm): Viewing area (mm): W 1130, D 309, H 700 Application: Indoor / outdoor

Materials: Mild steel, toughened glass

Colour: Black

Read the manual carefully before operating the burner. Physical model dimensions should be verified against cut out dimensions BEFORE installation begins to confirm tolerances align.

The Firebox 720CV is a manufacturer approved surround for the BS EN16647 Compliant XL700 burner.

VOLUME	HEATS ON	MINIMUM	THERMAL	FUEL EFFICIENCY
CAPACITY	AVERAGE	ROOM	OUTPUT	
7 L	50 m^2	90 m^3	13650 BUT/hr	9-12 h
			4 kW/h	7 Litres

^{*}These values are indicative only and may vary depending on the model purchased, installation environment, and the composition of the e-NRG bioethanol sourced in each country.